

The Stiff shoulder

Margo Dirckx BEST event 2023







> 60

• ? Clinical tests

• ? Investigations

• ? Differential diagnosis





Clinical examination

Active range of motion

PASSIVE Range of motion

Crepitus





Ultrasound

 "full thickness tear of the supraspinatus and infraspinatus. Fluid in the bicipital sheath"





X-ray











Shoulder osteo-arthritis Treatment

- Analgesia
- Physio
- ? IA injections
- → Surgery

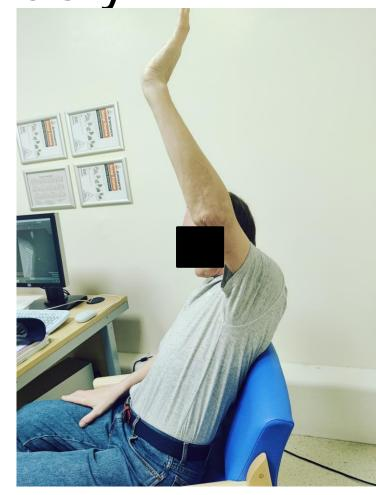




"Anatomic" Shoulder arthroplasty









"Reverse" Shoulder arthro













40 - 60 y old

? Clinical tests

• ? Investigations

• ? Differential diagnosis











Ultrasound

 "intact rotator cuff. Effusion around the long head of biceps. Fluid in subacromial space indicative of bursitis"





MRI

 "intact rotator cuff. Effusion around the long head of biceps. Fluid in subacromial space indicative of bursitis"





Pain out of proportion

No history of trauma

Night pain ++

Phsyio: "does not work, only causes pain"





!!! Passive external rotation









"Frozen shoulder"

• = loss of PASSIVE movement

Pain out of proportion

• ! Diabetes, pregnancy, post COVID vaccine





Treatment

Physio: Gentle, passive stretching, no resistance bands!

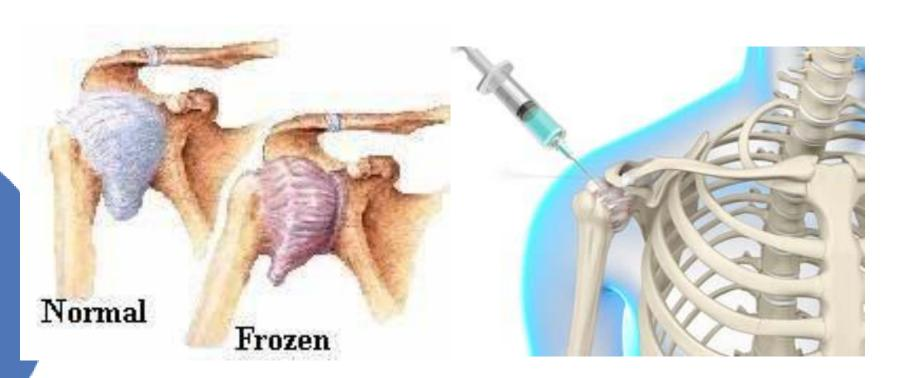
IA injection

Symptoms >6 weeks: refer





Hydrodilatation









Manipulation – Capsular release











<40y, previous trauma

• ? Clinical tests

• ? Investigations

• ? Differential diagnosis



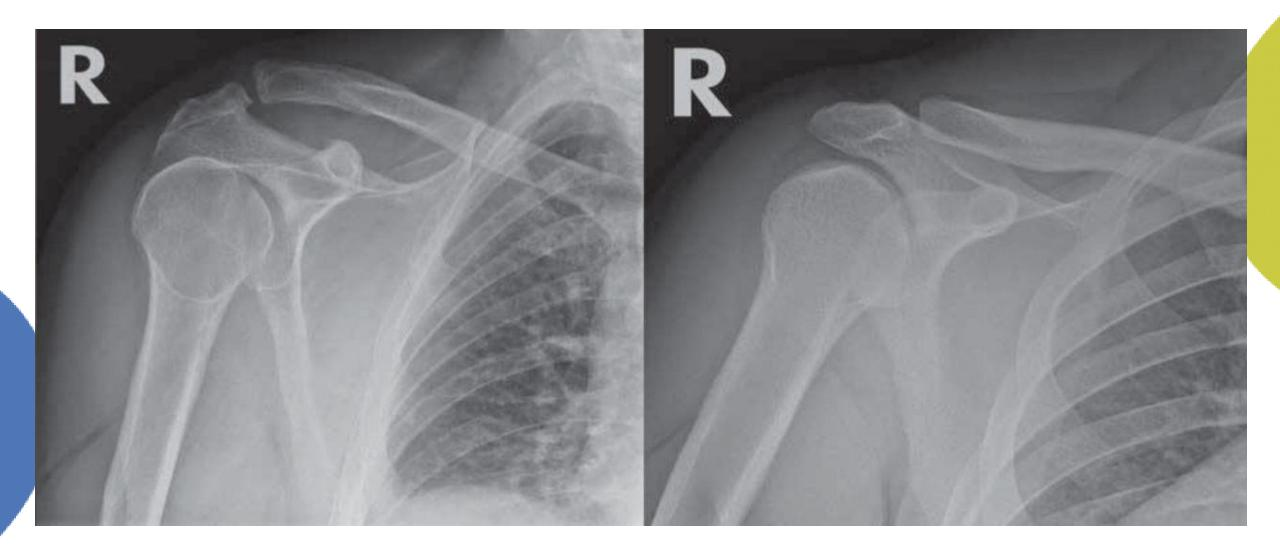


Ultrasound

 "intact rotator cuff. Effusion around the long head of biceps. Fluid in subacromial space indicative of bursitis"









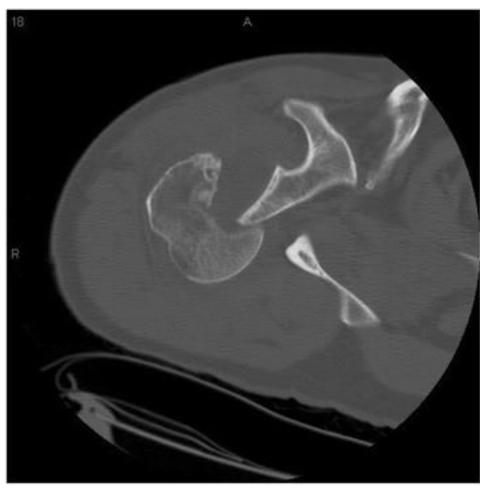


Other investigations?













<40, no trauma







Stiff shoulder in young patient



BUT: is it truly "stiff" or mostly painful?